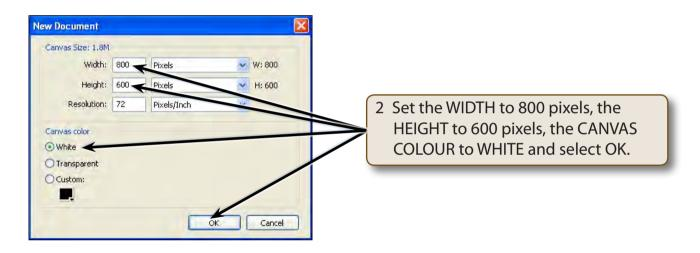
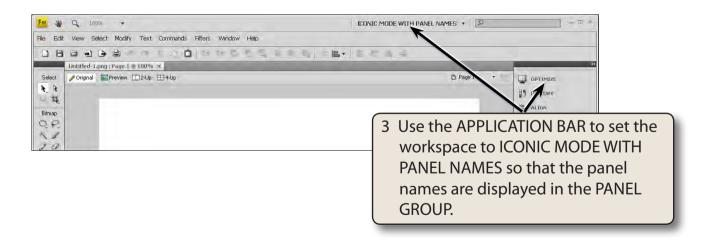
## Using Text

Text can be included in FireWorks documents. This text can be formatted, have effects applied to it and set to flow along a path.

## **Starting the Document**

1 Load Adobe FireWorks CS4 or close the current documents then select FIREWORKS DOCUMENT from the CREATE NEW section of the FIREWORKS WELCOME SCREEN.

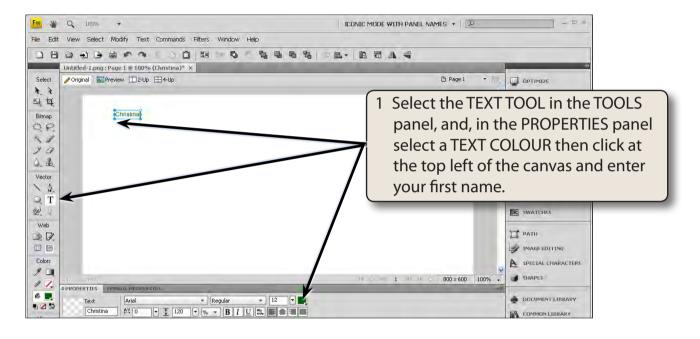




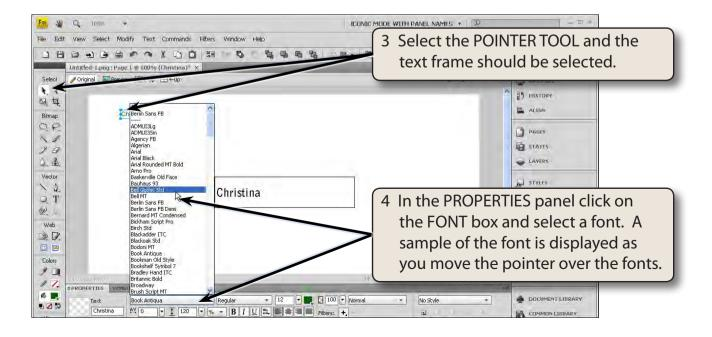
## **Entering Text**

The are two type of text in FireWorks. POINT TEXT where you click on the canvas and type, and AREA TEXT where you define the width of the text frame.

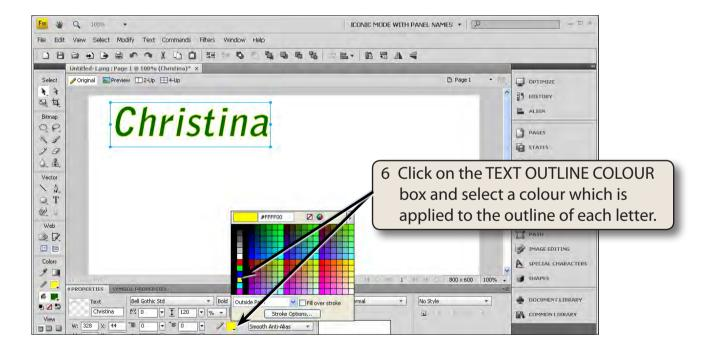
## **A** Point Text



2 The PROPERTIES panel contains most of the standard formatting tools for the text.







NOTE: Fonts usually have set styles built into them. These styles can be applied from the FONT STYLES box in the PROPERTIES panel.

