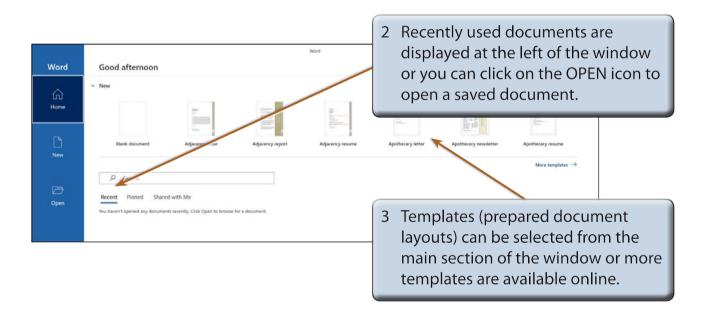

Introduction to Microsoft Word

Microsoft Word is a powerful word processing program that allows you to enter text, make changes to it, format it, record it and print it. You can use Word to produce professional business letters, reports, job applications, personal resumes, curriculum vitae, essays, class projects, etc.

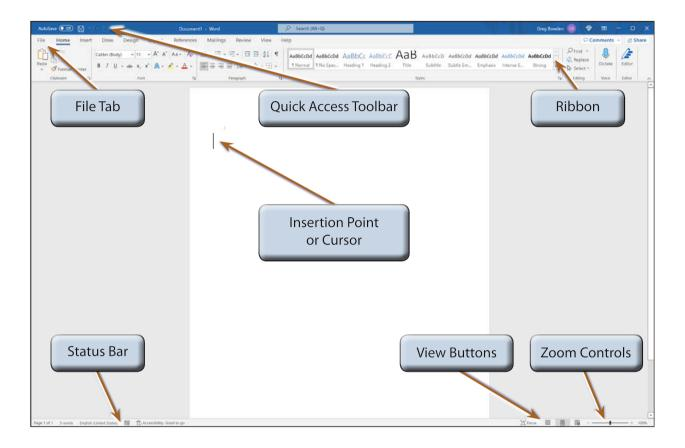
Loading Microsoft Word

1 Load Microsoft Word and you should receive the following WELCOME window.





5 Look at the following labelled Microsoft Word screen and refer to it until you are familiar with all the components.

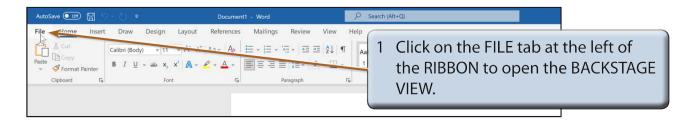



The Microsoft Word Screen

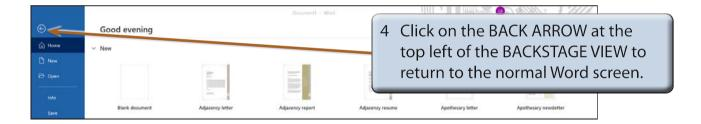
The Microsoft Word screen has a number of different sections.

A The Backstage View

The BACKSTAGE VIEW provides tools to save, open, print and close documents, as well as tools for completed files.

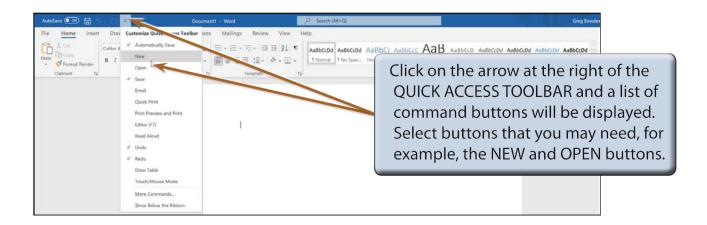






B The Quick Access Toolbar

The QUICK ACCESS TOOLBAR is above the RIBBON. It has buttons to save or undo steps. You can also add common command buttons to it.



C The Ribbon

The RIBBON across the top of the screen contains most of the Word commands in a variety of command TABS.



2 Click on each command TAB in turn to see what groups of commands they contain.

Home Tab: Contains the most common commands for formatting and editing text.

Insert Tab: Contains commands for adding items to documents, for example, pages, breaks, graphics, headers and footers, etc.

Draw Tab: Contains drawing tools primarily for touch screens.

Design Tab: Contains commands for page design, for example, page themes,

page colours, page borders, etc.

Layout Tab: Contains tools that control how pages look on the screen or

when printed. These include margins, columns, paper size, etc.

References Tab: Contains tools for highlighting or referring to sections of

a document. These include footnotes, table of contents,

bibliographies, etc,

Mailings Tab: Contains tools to carry out mail-merging of data into letters,

envelopes or labels.

Review Tab: Contains tools for checking documents. These include spell

checking tools and a thesaurus.

View Tab: Contains tools to view documents on screen. These include

zoom and document view commands.

Help Tab: Contains help, support and training tools.